TeMA

Journal of Land Use, Mobility and Environment

There are a number of different future-city visions being developed around the world at the moment: one of them is Smart Cities: ICT and big data availability may contribute to better understand and plan the city, improving efficiency, equity and quality of life. But these visions of utopia need an urgent reality check: this is one of the future challenges that Smart Cities have to face. Tema is the Journal of Land use, Mobility and Environment and offers papers with a unified approach to planning and mobility. TeMA Journal has also received the Sparc Europe Seal of Open Access Journals released by Scholarly Publishing and Academic Resources Coalition (SPARC Europe) and the Directory of Open Access Journals (DOAJ).



TEMA Journal of Land Use, Mobility and Environment

SMART CITIES CHALLENGES:

SMART ENVIRONMENT

FOR SUSTAINABLE RESOURCE MANAGEMENT

1 (2014)

Published by

Laboratory of Land Use Mobility and Environment DICEA - Department of Civil, Architectural and Environmental Engineering University of Naples "Federico II"

TeMA is realised by CAB - Center for Libraries at "Federico II" University of Naples using Open Journal System

Editor-in-chief: Rocco Papa print ISSN 1970-9889 | on line ISSN 1970-9870 Lycence: Cancelleria del Tribunale di Napoli, nº 6 of 29/01/2008

Editorial correspondence

Laboratory of Land Use Mobility and Environment DICEA - Department of Civil, Architectural and Environmental Engineering University of Naples "Federico II" Piazzale Tecchio, 80 80125 Naples web: www.tema.unina.it e-mail: redazione.tema@unina.it

TeMA Journal of Land Use,

Journal of Land Use, Mobility and Environment

TeMA - Journal of Land Use, Mobility and Environment offers researches, applications and contributions with a unified approach to planning and mobility and publishes original inter-disciplinary papers on the interaction of transport, land use and Environment. Domains include: engineering, planning, modeling, behavior, economics, geography, regional science, sociology, architecture and design, network science, and complex systems.

The Italian National Agency for the Evaluation of Universities and Research Institutes (ANVUR) classified TeMA as one of the most highly regarded scholarly journals (Category A) in the Areas ICAR 05, ICAR 20 and ICAR21. TeMA Journal has also received the Sparc Europe Seal for Open Access Journals released by Scholarly Publishing and Academic Resources Coalition (SPARC Europe) and the Directory of Open Access Journals (DOAJ). TeMA publishes online under a Creative Commons Attribution 3.0 License and is blind peer reviewed at least by two referees selected among high-profile scientists. TeMA is a four-monthly journal. TeMA has been published since 2007 and is indexed in the main bibliographical databases and it is present in the catalogues of hundreds of academic and research libraries worldwide.

EDITOR- IN-CHIEF

Rocco Papa, Università degli Studi di Napoli Federico II, Italy

EDITORIAL ADVISORY BOARD

Luca Bertolini, Universiteit van Amsterdam, Netherlands Virgilio Bettini, Università luav di Venezia, Italy Dino Borri, Politecnico di Bari, Italy Enrique Calderon, Universidad Politécnica de Madrid, Spain Roberto Camagni, Politecnico di Milano, Italy Robert Leonardi, London School of Economics and Political Science, United Kingdom Raffaella Nanetti, College of Urban Planning and Public Affairs, United States Agostino Nuzzolo, Università degli Studi di Roma Tor Vergata, Italy Rocco Papa, Università degli Studi di Napoli Federico II, Italy

EDITORS

Agostino Nuzzolo, Università degli Studi di Roma Tor Vergata, Italy Enrique Calderon, Universidad Politécnica de Madrid, Spain Luca Bertolini, Universiteit van Amsterdam, The Netherlands Romano Fistola, Dept. of Engineering - University of Sannio - Italy, Italy Adriana Galderisi, Università degli Studi di Napoli Federico II, Italy Carmela Gargiulo, Università degli Studi di Napoli Federico II, Italy Giuseppe Mazzeo, CNR - Istituito per gli Studi sulle Società del Mediterraneo, Italy

EDITORIAL SECRETARY

Rosaria Battarra, CNR - Istituito per gli Studi sulle Società del Mediterraneo, Italy Andrea Ceudech, TeMALab, Università degli Studi di Napoli Federico II, Italy Rosa Anna La Rocca, TeMALab, Università degli Studi di Napoli Federico II, Italy Enrica Papa, Universiteit van Amsterdam, The Netherlands

ADMISTRATIVE SECRETARY

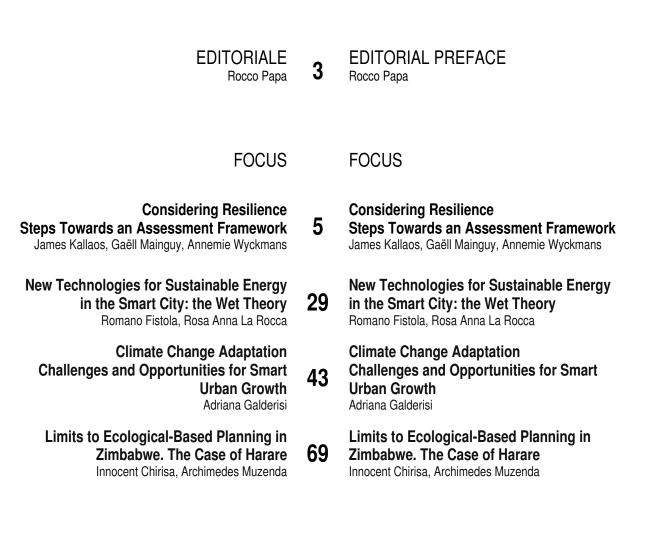
Stefania Gatta, Università degli Studi di Napoli Federico II, Italy

TeMA Journal of Land Use,

Journal of Land Use, Mobility and Environment

SMART CITIES CHALLENGES: SMART ENVIRONMENT FOR SUSTAINABLE RESOURCE MANAGEMENT 1 (2014)

Contents



TEMA Journal of Land Use,

Journal of Land Use, Mobility and Environment

LAND USE, MOBILITY AND ENVIRONMENT

83

101

UrbanisationPattern of Incipient Mega Region in India Ramachandra T V, Bharath H Aithal, Beas Barik

The Effectiveness of Planning Regulation to Curb Urban Sprawl The Case of Striano (NA) Laura Russo

Prediction of Mymensingh Town Future Using Space Syntax Silvia Alam

OSSERVATORI

Laura Russo, Floriana Zucaro, Valentina Pinto, Gennaro Angiello, Gerardo Carpentieri LAND USE, MOBILITY AND ENVIRONMENT

UrbanisationPattern of Incipient Mega Region in India Ramachandra T V, Bharath H Aithal, Beas Barik

The Effectiveness of Planning Regulation to Curb Urban Sprawl The Case of Striano (NA) Laura Russo

115 Prediction of Mymensingh Town Future Using Space Syntax Silvia Alam

131 REVIEW PAGES Laura Russo, Floriana Zu

Laura Russo, Floriana Zucaro, Valentina Pinto, Gennaro Angiello, Gerardo Carpentieri

Journal of Land Use, Mobility and Environment

TeMA 1 (2014) 5-27 print ISSN 1970-9889, e- ISSN 1970-9870 DOI: 10.6092/1970-9870/2290

review paper received 02 February 2014, accepted 06 April 2014 Licensed under the Creative Commons Attribution - Non Commercial License 3.0 www.tema.unina.it



CONSIDERING RESILIENCE STEPS TOWARDS AN ASSESSMENT FRAMEWORK

JAMES KALLAOS^a, GAËLL MAINGUY^b, ANNEMIE WYCKMANS^c

^{a.c} Norwegian University of Science & Technology (NTNU), Department of Architectural Design, History and Technology e-mail: james.kallaos@ntnu.no e-mail: annemie.wyckmans@ntnu.no

> ^b Veolia Environment Institute (IVE); Paris, France e-mail: gaell.mainguy@veolia.com

ABSTRACT

As threats from climate change related hazards increase in cities around the world, communities are faced with an urgent requirement for self-evaluation. It is essential to expose and assess potential hazards facing cities, as well as to consider potential impacts and responses. While the promotion of efficiency and promise of protection have been common approaches to hazards in the past, recent events have exposed weaknesses in existing tactics. It has also become more apparent that existing mitigation efforts will be insufficient to prevent some level of climate change, associated hazards, and impacts. Complete protection against all threats is not only impossible but potentially hazardous, as extreme or unanticipated events can exceed the capacity for defence, potentially resulting in catastrophic failures.

From this realization of the fallibility of the existing paradigm, resilience has emerged as a useful concept for framing the response of cities to an expanding collection of potential threats. The aim of this article is to consider resilience as it applies to cities, their architecture and infrastructure systems, subsystems, and components, as well as their inhabitants. Resilience characteristics are identified and considered in order to inform the eventual development of a resilience framework with which to assess architecture and infrastructure resilience. This state of the art is instrumental to determine the conditions under which architecture and infrastructure resilience can be defined and measured, in order to guide the consideration of attributes and determine suitable criteria to select and elaborate indicators to help guide future actions and investments.

KEYWORDS: Resilience, Vulnerability, Adaptation, Climate Change, Cities, Adaptation

TeMA _{有关土地使用、交通和环境的杂志}

TeMA 1 (2014) 5-27 print ISSN 1970-9889, e- ISSN 1970-9870 DOI: 10.6092/1970-9870/2290

review paper received 02 February 2014, accepted 06 April 2014 Licensed under the Creative Commons Attribution - Non Commercial License 3.0 www.tema.unina.it



关于恢复性建筑和基础设 施的指标

JAMES KALLAOS^a, GAËLL MAINGUY^b, ANNEMIE WYCKMANS^c

^{ac}科學技術的挪威大學建築設計系,歷史與科技 e-mail: james.kallaos@ntnu.no e-mail: annemie.wyckmans@ntnu.no

> ^b 環境研究所 e-mail: gaell.mainguy@veolia.com

摘要

本文旨在鉴别和分析目前可用于评估建筑和基础设 施恢复力的恢复特性、框架和相应指标。此最新的 技术发展水平将有助于确定: 对建筑和基础设施恢复力进行定义和测量的条件。 能够为行动和投资提供指导的适当的指标属性。 对这类指标进行选择和/或详细描述的适用标准。 在本文对城市建筑和基础设施的恢复力定义及框架 和相应要求的鉴别和讨论过程中,重点参阅了科学 、经济和规划等领域中的专家文献,同时还涉及气 候变化适应和成本核算。通过对文献的审阅、分析 、归类和仔细评估,总结出了各类恢复力特性。在 针对利益相关人和研究专家分别进行的两次研讨会 中,将这些特性和主要信息提出并进行了讨论,以 找出目前恢复力定义和特性的缺漏之处、在各类城 市评估方法中比较优势和劣势、并就城市建筑和基 础设施的恢复力指标的优先顺序进行讨论。

关键词

气候变化:建筑环境:建筑:城市设计和规划: 适应:恢复力

1 CLIMATE CHANGE AND CITIES

Cities are urban agglomerations, consisting not only of clustered structural, physical and natural artefacts, but the resident population itself, as well as the social structures and governance which provide cohesion and organization. Physical artefacts include not only architectural elements such as residential and commercial buildings that provide homes for people and facilities for business and government activities, but the physical infrastructure networks connecting and servicing these buildings and facilities - with overhead, surface, and buried elements. People live, work, communicate, and travel, in, around and between these different architecture and infrastructure networks on a daily basis, while a generally less visible network of norms, rules, and regulations coordinates and maintains order and functionality.

Climate change is now considered unequivocal, and includes atmospheric and ocean warming, diminishing snow and ice, rising sea levels and increasing greenhouse gas (GHG) concentrations (IPCC, 2013). These changes in the basic elements of Earth's support systems are expected to alter many of the historical patterns that societies and communities have come to rely upon. In many cases, these changes and alterations will result in an increasing quantity and magnitude of hazards: changes in average climate variables, along with changes in the frequency and severity of extreme weather events, can be expected to have stark consequences for the built environment in the form of flooding, heatwaves, water scarcity and other impacts. The confluence of impacts and settlements leads to increasing numbers of "natural disasters" (UNISDR, 2012, p. 15).

Climate change related hazards threaten cities around the world, confronting communities with an urgent requirement for self-evaluation. In order to properly address these potential threats, cities will need to not only expose and assess potential hazards, but consider the exposure, sensitivity, and vulnerability of the different systems that comprise the urban fabric. Beyond vulnerability assessment, the reaction of these systems becomes important - resilience has emerged as a useful concept for framing the response of cities to an expanding collection of potential threats.

2 WORKING DEFINITIONS

The wide variety of actors involved in climate change bring with them different understandings, making it is essential to attempt to define the terminology surrounding climate change and find the proper role for resilience. The presentation of definitions for the different terms central to the climate change discourse is by no means intended to imply that there is complete agreement surrounding them. Many of the terms invoke different meanings within different fields, and the ensuing semantic battles within the different fields involved in climate change science have become a mainstay of academic journals worldwide. The definitions presented may be considered some of the more popular or best accepted definitions, though this claim is likely to bring criticism as well. These terms are presented to provide a central basis for the discussion that ensues, without implication that these represent the correct or final definition.

2.1 EXPOSURE

With regards to climate change, the external risk associated with the spatial arrangement of a system potentially at risk is referred to as exposure. The Intergovernmental Panel on Climate Change (IPCC) has defined exposure as "the presence of people; livelihoods; environmental services and resources; infrastructure; or economic, social, or cultural assets in places that could be adversely affected" (IPCC, 2012, p. 5).

2.2 ADAPTIVE CAPACITY

Adaptive capacity is defined in the IPCC Third Assessment Report (TAR) as "the ability of a system to adjust to climate change (including climate variability and extremes) to moderate potential damages, to take advantage of opportunities, or to cope with the consequences" (IPCC, 2001, p. 6). A slightly different take is presented in the IPCC Fourth Assessment Report (AR4) "the ability or potential of a system to respond successfully to climate variability and change, and includes adjustments in both behaviour and in resources and technologies" (Adger et al., 2007, p. 727).

2.3 SENSITIVITY

The IPCC TAR defines sensitivity as "the degree to which a system is affected, either adversely or beneficially, by climate-related stimuli" (IPCC, 2001, p. 6).

2.4 CRITICALITY

Criticality is a relative concept related to how essential a component, system, or function is to the needs of society (Cabinet Office, 2012; Fisher and Norman, 2010; GAO, 2007; Luiijf et al., 2003). Infrastructure criticality has been defined as dependent on both the "level of contribution ... to society in maintaining a minimum level of ... law and order, public safety, economy, public health and environment" and the "impact level to citizens or to the government from ... loss or disruption" (Theoharidou et al., 2009, p. 40).

2.5 VULNERABILITY

A succinct definition of vulnerability as related to climate change is provided by the IPCC, where it is defined as "the propensity or predisposition to be adversely affected" (IPCC, 2012, p. 5). Adger defined vulnerability as "the state of susceptibility to harm from exposure to stresses associated with environmental and social change and from the absence of capacity to adapt"(2006, p. 268). The European Climate Adaptation Platform (CLIMATE-ADAPT) defines vulnerability as "the degree to which a system is susceptible to, and unable to cope with, adverse effects of climate change, including climate variability and extremes. Vulnerability is a function of the character, magnitude, and rate of climate change and variation to which a system is exposed, its sensitivity, and its adaptive capacity"(EC and EEA, 2014).

2.6 ADAPTATION

Adaptation depends on adaptive capacity (Smit et al., 2001), and represents an "adjustment in natural or human systems in response to actual or expected climatic stimuli or their effects, which moderates harm or exploits beneficial opportunities. Various types of adaptation can be distinguished, including anticipatory, autonomous and planned adaptation" (EC and EEA, 2014). The IPCC differentiates between adaptations in different systems: "In human systems, the process of adjustment to actual or expected climate and its effects, in order to moderate harm or exploit beneficial opportunities. In natural systems, the process of adjustment to actual climate and its effects; human intervention may facilitate adjustment to expected climate" (IPCC, 2012, p. 5).

2.7 RESILIENCE

Milman and Short refer to Folke (2006) when defining resilience as a system's ability to "maintain (or improve) upon its current state over time" and "adapt to stresses and changes and to transform into more desirable states" (2008, pp. 758, 759). In this context, resilience represents a system characteristic in the form of absorptive and adaptive capacity, a function of system stresses and accommodative responses. A more current and specific definition by the IPCC considers resilience to be "the ability of a system and its component parts to anticipate, absorb, accommodate, or recover from the effects of a hazardous event in a timely and efficient manner, including through ensuring the preservation, restoration, or improvement of its essential basic structures and functions" (IPCC, 2012, p. 5). Extremely similar, but tailored to communities,

the UNISDR and ICLEI definition is "the ability of a system, community or society exposed to hazards to resist, absorb, accommodate to and recover from the effects of the hazard in a timely and efficient manner, including through the preservation and restoration of its essential basic structures and functions (UNISDR). Resilience focuses investment on increasing a city area's overall ability to support a vibrant, healthy society and economy under a wide range of circumstances (ICLEI)" (UNISDR, 2012, p. 85).

3 FRAMING RESILIENCE

3.1 FEEDBACKS AND RELATIONSHIPS

Until recently, the system characteristics related to climate change existed as purely theoretical concepts with which stakeholders might better understand the issues. Attempts to further define and specifically relate the different system characteristics to climate change impacts have resulted in conceptual frameworks that attempt to elucidate connectivity and feedbacks. Füssel and Klein (2006), presented one of the initial conceptual frameworks for climate change vulnerability research, documenting the development of terminology related to vulnerability as well as the evolution of approaches to vulnerability assessment. The framework itself provides a visual linkage map between many of the terms and concepts within the climate change discourse. The framework has been utilized and expanded by other research groups (e.g. EEA, 2012; ESPON Climate, 2011; Lung et al., 2011). and presents a compelling image to describe the system in ways that help lead to quantifiable definitions and explanatory equations. (Figure 1).

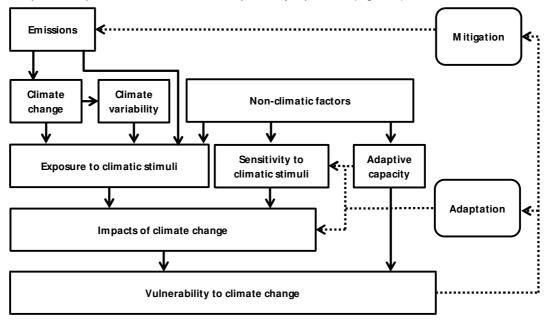


Fig. 1 vulnerability assessment framework (ESPON Climate, 2011); adapted from (Füssel and Klein, 2006)

Much of the current research on climate change impacts, adaptation, and vulnerability (IAV) follows the conceptual framework above, and is rapidly progressing in specificity as well as quality. There remains a definite lack of quantitative indicator-based assessments specific to settlements, cities, buildings, and infrastructure. While many studies reference cities or infrastructure, they are often referring solely to the inhabitants, and not to the physical structures and networks themselves. The two aspects of settlements need to be considered simultaneously, and the complexity of interactions between humans and the built environment disentangled, in order to assess potential impacts from climate change. In order to conceptualize this interaction and confluence between socioeconomic processes, climatic factors, and risk

and impacts, the IPCC has presented an alternate conceptualization (Figure 2). Here exposure, vulnerability, and hazards are used to determine the risk of impacts from climate change.

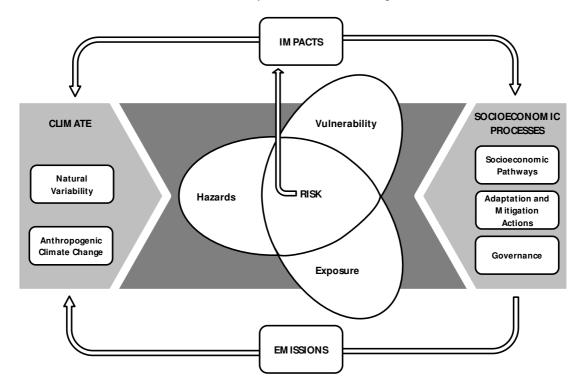


Fig. 2 risk assessment framework (IPCC, 2014)

3.2 VULNERABILITY AND RESILIENCE

As noted above, climate change vulnerability is related to the exposure and sensitivity of an object or system to risk, moderated by its capacity for adaptation (EC and EEA, 2014). Vulnerability is generally considered as a relative concept, used in reference or in comparison with another system (Wolf et al., 2013). Vulnerability can be reduced through adaptation to reduce either exposure or sensitivity, or both together. In physical systems such as architecture and infrastructure, an example of exposure reduction would be through relocation of components, while sensitivity can be reduced through hardening and protection of components and subsystems (DOE, 2010). The goal of vulnerability reduction in the context of architecture and infrastructure is to reduce the risk of damage to components and subsystems in order to manage risk.

Resilience in the built environment, on the other hand, refers to the maintenance of function in spite of damage. While components themselves may be resilient, the resilience of the system does not depend on this, only that the desired function persists or is able to resume with minimal time and resources after a disruption. A resilient system can be comprised of resilient components and subsystems, or alternately individual components can be protected, distributed, redundant, or even expected to fail. As long as these lower level components are well understood and managed spatially and functionally, the resilience at a higher scale can be maintained. The goal of the system is persistence of provision of desired functions, regardless of the specific methodology used to attain this.

4 PROMOTING RESILIENCE

Resilience is not assumed or promoted here to be the only, or the best, approach to minimizing impacts from climate change hazards and threats. What the concept of resilience does provide, however, is a middle ground: a safe haven between two competing paradigms. On the one side, efficiency has been promoted as the best way to achieve sustainability, though it often works in opposite manner, increasing consumption

through the rebound effect (Walker and Meyers, 2004; Walker and Salt, 2006). On the other side, defence and protection have been promoted in the past as ways to prevent potential threats from causing impacts (Garbin and Shortle, 2007). Efficiency and protection have their place, but both have been demonstrated to be fallible. The quest for efficiency can reduce options (i.e. removal of redundancies) and funnel resources into specific regimes, which are then prone to complete or sudden failure – the proverbial "all your eggs in one basket." Protection is never absolute, and efforts to provide protection can increase exponentially in response to linear threat increases (Garbin and Shortle, 2007). At a small enough scale, efficiency may provide cost and resource benefits, but when efficiency applied to components of a system or sector can results in critical susceptibilities where even isolated events can wreak havoc on provision of a necessary function.

As an example, district heat has been promoted as an efficient, environmentally friendly way to provide urban heat in a cold environment (Rosenthal, 2010; Tagliabue, 2013). In some cold communities district heat is relied upon as the sole method of heating residences. Reliance on this single point of provision can result in vulnerabilities in function provision; a single construction mistake in Oslo, Norway resulted in damage to the single protected (buried) pipe providing heat and hot water to downtown Oslo - a neighbourhood of 30000 inhabitants, resulting in a total loss of service for up to 3 days (Bakken et al., 2014; Sigurjonsdottir, 2014; Solberg, 2014). As this was an isolated incident, and electricity was still functional, vouchers were provided by the utility to refund the purchase of electric heaters (Hafslund, 2014). The result of this event is a loss of efficiency (redundant heating systems) but an increase in resilience (two separate systems providing the same functional capacity).

4.1 SCALES OF RESILIENCE

In keeping with the other terms in the climate change discourse, resilience is a common target for semantic debate. Much of the debate surrounding resilience centres on the different approaches to resilience by different fields. Engineering resilience is differentiated from social ecological resilience, as well as resilience in complex social ecological systems (SES), and systems of systems. Different fields employ slightly different understandings, with one essential difference being whether the system returns to its prior state (engineering resilience) or can move or transform to a different state (SES resilience), while maintaining provision of the desired function (Walker et al., 2004). It can be argued that these differing definitions consist simply of application of the same concept at different scales, and not a fundamental difference in understanding.

At smaller scales, engineering resilience may be the most relevant, whereby system components can reasonably be expected or hoped to return to their original state after a disturbance. As the scale increases, the resilience options may increase, if there are other methods available of providing the same service or function. At the city scale, resilience could presumably be assessed with a broad application to sectors, such as provision of clean water, shelter, and energy, regardless of the specific methodology of the provision.

While spatial scales may be the easiest to visualise and use as metaphors (Walker et al., 2004) derivation of the relationships both between resilience characteristics, and between characteristics and systemic resilience, is needed across multiple scales (i.e. spatial, temporal, and organizational) (UN-ESCAP, 2013).

4.2 MULTISCALE VULNERABILITY, RESILIENCE AND CRITICALITY

The relationship between vulnerability and resilience is often discussed and often confused – they are "different but complementary framings" (Turner II, 2010, p. 573), and are not subsets of each other, nor are they opposites – the absence of vulnerability does not equate with resilience (Manyena, 2006, p. 443). Vulnerability and resilience are related concepts, but vulnerability has "meaning only in relation to a specific hazard" while resilience is an intrinsic characteristic of complex systems (Manyena, 2006; Tyler and Moench,

2012, p. 317; Vugrin et al., 2010). Reduction in vulnerability and increase in resilience can be synergistic, however – both work to limit the extent of damage inflicted by a hazard. Reducing the vulnerability of system components can help prevent the resilience capacities of a system from being surpassed, and reduce the time and effort required for recovery. Vulnerability can be diminished by reducing potential impacts from a hazard, through location (reducing exposure) or protective design (reducing sensitivity).

Trees and forests provide an interesting and easily grasped outline of the interactions between vulnerability and resilience, showing how they are related and how they are not. In short, vulnerable systems need to exhibit resilience, and non-resilient systems need to limit their vulnerability.

The vascular system of a tree is comprised of a vast network of vessels and organs providing different functions. The leaves produce energy from sunlight through photosynthesis, and individually are relatively exposed and sensitive to injury. They are heavily networked and redundant however, allowing the system to tolerate a certain amount of peripheral damage while maintaining function at an acceptable level, and have a high capacity for recovery (healing); as a system they exhibit most if not all of the characteristics used to define resilience. Leaves are connected to stems and branches, which contain vessels for the transport of water to the leaves and the products of photosynthesis (photosynthate) from the leaves. As the scale increases from leaves and stems up to secondary and primary branches, both vulnerability and resilience decrease, while criticality increases. Failure of the smaller stems has lower consequences than failure of larger branches: they are less critical. The more critical larger branches have less redundancy and less capacity for recovery from damage yet they are less vulnerable: less exposed by being protected behind a thicker layer of bark, and less sensitive by being thicker and more fibrous (stronger). Branches terminate in the trunk, which provides structure to the tree, and provides a conduit for the vessels transporting water up from the roots, and photosynthate down from the leaves. While a tree has different systems providing critical functions, it is difficult to describe any individual element of a tree as "critical" to its survival. The trunk could be considered the single critical element, yet it exhibits reduced vulnerability: the important systems are less exposed by being protected behind the thickest bark layer, and less sensitive by being thicker and more fibrous (stronger). Though the trunk is a single element, the longitudinal vessels providing critical functions within the trunk remain networked and redundant.

The evolution of trees has led to interesting survival mechanisms, whereby it is clear that resilience expands beyond the systems of the tree, or its parts, or the tree itself. The loss of a single tree to a forest is similar in scale to the loss of a leaf or branch on a tree. It is a redundant element, and the forest can continue to thrive while tolerating a certain amount of damage or loss. Trees and forests have adapted mechanisms to limit (or embrace) the widespread effects of destructive events; a large fire may destroy the trees but in the process trigger the beginning of the seed cycle (Schwilk and Ackerly, 2001).

Unlike trees, which must rely on evolution over long time scales to exhibit adaptation, people have a capacity to immediately influence the vulnerability and resilience of the organ systems providing essential functions. Also unlike trees, the human body has high level organs, such as the heart, spinal cord, and brain, which are critical to function and survival. These organs lack redundancy and have little recovery capability; they are not particularly resilient, but they are protected by solid bone, reducing their exposure and sensitivity, and therefore vulnerability. People make decisions daily regarding the protection of critical resources based on real and perceived threats. The choice of protection level (decreasing vulnerability through sensitivity and exposure reduction) tends to increase with increasing criticality, and decreasing resilience. Motorcycle riders wear hard protective helmets – while police wear bulletproof vests. The choice of wearing a vest and helmet are in turn based on the criticality, vulnerability, and resilience of the underlying body systems, as well as the anticipated threat. Protecting the head and torso to reduce vulnerability are direct consequences of the high criticality, high vulnerability, and low resilience of these areas. Like a tree to a forest, the injury or death of a single person does not represent system failure or

collapse of a larger group. Up to a certain level of population loss, the group (e.g. community, society) can survive.

In all cases, a resilient system would be defined as one that can tolerate or absorb a certain amount of damage, and heal, recover, or transform. Beyond the resilience capacity of the system considered, the resilience scale moves up one level. The scale of the assessment determines the assessment of resilience. Failure is scale based – the failure of a single component is not the same as system failure; different thresholds exist at different scales for what constitutes acceptable performance, and what constitutes a failure. Similar to vulnerability and resilience, critical systems can only be defined at a specific scale. The heart and brain are critical systems in the human body, but that one individual may not be critical to the survival of the group, or of the larger society.

Applying a hierarchical resilience framework to the built environment, architecture and infrastructure, it becomes apparent that vulnerable systems should either reduce their vulnerability (exposure and sensitivity), or increase their resilience. The resilience of a community is a function of the vulnerability and resilience of individual components (physical and social), as well as the fabric or network that connects them. Climate change adaptation strategies should involve the protection or relocation of vulnerable assets, and the addition of resilient characteristics (absorption, redundancy, and recovery capacities) for those systems that remain vulnerable.

4.3 CRITICALITY AND THE PERSISTENCE OF NEEDED FUNCTIONS

While many national programs have moved from a focus on critical infrastructure protection to critical infrastructure resilience, often with explanations of why resilience is now the preferred method, they have been less explicit when explaining the specificity of what is critical and what is not (AU, 2010; Cabinet Office, 2010; GAO, 2010; Graham, 2011). Critical infrastructure is defined, and the sectors that comprise it are listed, but little effort is made to tease out which specific elements are essential to providing the needed services.

The large scale resilience of a city is a function of its intentions and ability to provide essential services and satisfy the needs of its inhabitants. This does not imply that every sub sector or component providing necessary functions needs to exhibit resilient characteristics - it is the persistence of function that is important. An alternate approach to defining criticality within a city would be to focus on the functions that are essential for urban survival. A place to start is with the seminal work on human needs and motivation by Abraham Maslow.

Necessary functions can be elucidated using Maslow's hierarchy of needs – introduced as motives for human behaviour, which been updated and revised through the years (Kenrick et al., 2010; Maslow, 1970, 1958, 1943). The hierarchy of needs posits a human motivation system whereby each subsequent need is predicated on the attainment or fulfilment of more basic needs (Figure 3).

While the hierarchy of needs is regularly scrutinized over the specifics of some certain segment of the hierarchy, the overall pattern remains well accepted (Clarke et al., 2006; Hagerty, 1999; Kiel, 1999; Koltko-Rivera, 2006; Wahba and Bridwell, 1976; Wicker et al., 1993). In the case of the defining and prioritizing human needs, there is little argument that survival is the most basic human need. These basic needs, the "immediate physiological need" for homeostasis (dynamic balance with the environment, including elements such as hunger, thirst, and temperature regulation), as well as the need for safety (self-protection) from direct harm, form the foundation from which other motivations and needs can build upon (Kenrick et al., 2010; Maslow, 1958, 1943).

Based on this hierarchy of needs we can propose that the provision of food, water, (temperature regulated) shelter, and the immediate and longer term minimization of risk of injury and death are the most critical human needs.

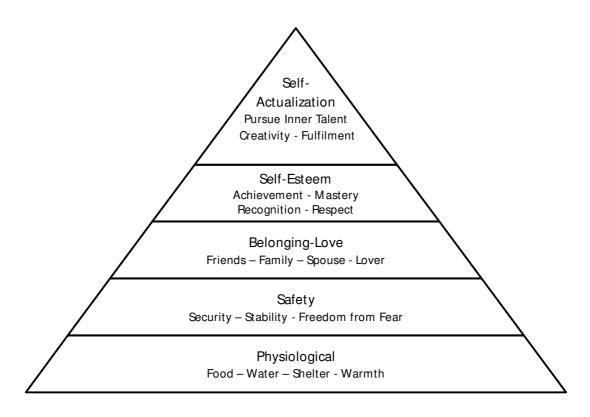


Fig. 3 Maslow's hierarchy of needs, adapted from (Maslow, 1970, 1943)

The hierarchical arrangement posits that these needs must be satisfied before moving up a level and confronting other needs and motivations.

Many of these critical needs are functions of the fabric of the urban city – they are dependent on, or consist of, services provided by architecture and infrastructure networks. In order to attempt to determine resilience at the city scale, the first task is to resolve which aspects of service provision could be considered critical to society. Beyond the definition and assessment of criticality, it is necessary to determine ultimate responsibility for these services – differentiating for example between personal, local, regional, and national responsibilities; as Maslow notes, there are various "paths to the same goal" (Maslow, 1943, p. 370). Admittedly, this differentiation is fuzzy, and subject to extreme cultural variability. An example of a potential needs hierarchy for services provided by architecture and infrastructure is shown in Figure 4.

5 CHARACTERISTICS FOR RESILIENT ARCHITECTURE AND INFRASTRUCTURE

5.1 TEMPORALITY

In addition to the varying potential scales of application, the three different temporal phases associated with resilience pose serious methodological challenges: Efforts necessary to anticipate, prevent, and prepare a system take place before a disruptive event; A system resists and absorbs during an event; Recovery occurs after a disruption.

These three phases (Figure 5) may correspond to different fields of expertise – vulnerability and risk management, crisis management, or adaptation – which are confronted with different challenges and develop specific methods accordingly.

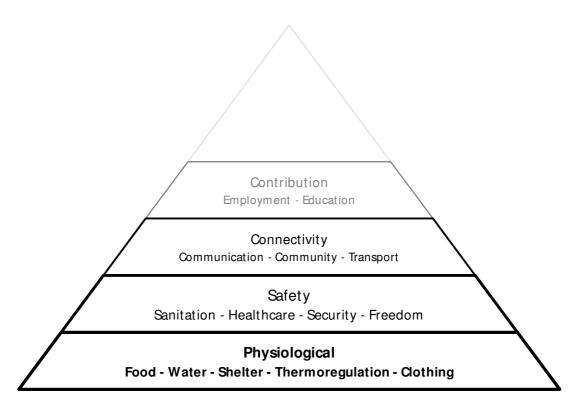


Fig. 4 hierarchy of service functions provided by architecture and infrastructure, based on (Maslow, 1970, 1943)

In the context of climate change, this cycle of phases related to events becomes more complicated. This resilience cycle operates within different temporal as well as spatial scales – climate change could be considered one huge event, where all three phases will be conflated and occur simultaneously. The effects of climate change will likely be realized in a recurring and successive manner with increasing intensity, so the temporal order retains its validity albeit in the form of miniature cycles that may occur within a larger phase.

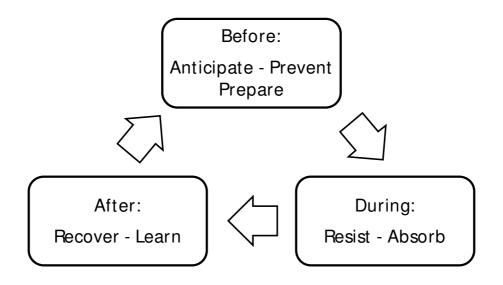


Fig. 5 temporal phases and corresponding activities related to resilience

5.2 PHYSICAL AND ORGANIZATIONAL RESILIENCE

The provision of critical services from architecture and infrastructure is imperative for people's quality of life. Architecture and infrastructure should be designed or adapted to reliably provide these services, resilient even in the face of potential hazards and threats. Resilient systems should be able to maintain function while maintaining or enhancing the spatial quality of the environment that surrounds people in their daily life. In the RAMSES project architecture encompasses design and management of urban fabric ranging from buildings to public spaces, landscape and urban form.Infrastructure describes built assets (physical) and all the institutions that are required to maintain the standards of living of a community (organizational). Infrastructure can be considered in terms of physical objects and networks or in terms of services. Physical assets are designed to provide services to their users and owners – in terms of resilience to climate change it should be recognized that the services provided are more important than the structures themselves. A set of characteristics attributed to resilient systems was derived through literature review, and categorized according to their application to physical (Table 1) or organizational (Table 2) systems and networks.

PHYSI CAL CHARACTERI STI C	DESCRI PTI ONS
Connectivity, Feedbacks,	"How quickly and strongly the consequences of a change in one part of the system
Modularity	are felt and responded to in other parts of the system" (Walker and Salt, 2006) in
	(Schultz et al., 2012, p. 54).
	"The extent to which the components and processes that make up a system are
	dependent upon each other to maintain function" (Walker and Salt, 2006) in
	(Schultz et al., 2012, p. 53).
	"Interacting components composed of similar parts that can replace each other if
	one, or even many, fail" (Tyler and Moench, 2012, p. 313).
Dependence on Local	Local control over the essential "services provided by local and surrounding
Ecosystems	ecosystems" (the city's green and blue infrastructure - providing "flood control,
	temperature regulation, pollutant filtration and local food production)" "and
	taking steps to increase their health and stability" (da Silva et al., 2012, p. 136).
	"presence of buffer stocks within systems that can compensate if flows are
	disrupted (e.g. local water or food supplies to buffer imports)" (Tyler and Moench,
	2012, p. 313).
Diversity	The "different types of available resources that perform a particular function."
	Diversity in available resources for critical functions "provides a multitude of options
	for accomplishing those particular functions" (Longstaff et al., 2010b, p. 6).
	"key assets and functions physically distributed so that they are not all affected by
	a given event at any one time (spatial diversity) and multiple ways of meeting a
	given need (functional diversity)" (Tyler and Moench, 2012, p. 315).
Performance	The "general level of capacity and quality at which an element or elements of a
	system performs an essential role" (HSSAI, 2009) cited in (Longstaff et al., 2010b,
	p. 6).
Rapidity, Responsiveness	The time required to restore system performance to a pre-disturbance level. "The
	capacity of a system to meet priorities and achieve goals in a timely manner to
	contain losses and avoid future disruption" (Bruneau et al., 2003, p. 738).
	"The ability to reorganise, to re-establish function and sense of order following a
	failure. Rapidity is a key part of responsiveness in order to contain losses and avoid
	further disruption" (da Silva et al., 2012, p. 135)

PHYSI CAL CHARACTERI STI C	DESCRI PTI ONS
Redundancy	Substitutable "elements, systems, or other units" "capable of satisfying functional
	requirements in the event of disruption, degradation, or loss of functionality"
	(Bruneau et al., 2003, p. 737; Schultz et al., 2012; Walker and Salt, 2006).
	"Superfluous or spare capacity to accommodate increasing demand or extreme
	pressures" (da Silva et al., 2012, p. 134).
	"Spare capacity for contingency situations, to accommodate extreme or surge
	pressures or demand" (Tyler and Moench, 2012, p. 313).
	A "quantifiable measure, or count, of a single resource type that performs a specific
	function. Redundant resources provide a failsafe, or back-up, when any individual
	unit fails. Redundancy is also a form of operational slack, or buffering from external
	shocks" (Longstaff et al., 2010b, p. 6).
Robustness	The "ability of elements, systems, and other units of analysis to withstand a given
	level of stress or demand without suffering degradation or loss of function"
	(Bruneau et al., 2003, p. 737).
	Robustness "depends on the ability of individuals, groups, or technologies to
	tolerate a broad range of conditions" determined as function of "performance,
	redundancy, and diversity" (Longstaff et al., 2010b, pp. 6, 21).
Safe Failure	The "ability to absorb shocks and the cumulative effects of slow-onset challenges in
	ways that avoid catastrophic failure if thresholds are exceeded. When a part of the
	system fails, it does so progressively rather than suddenly, with minimal impact to
	other systems. Failure itself is accepted" (da Silva et al., 2012, p. 135).
	"Ability to absorb sudden shocks (including those that exceed design thresholds) or
	the cumulative effects of slow-onset stress in ways that avoid catastrophic failure."
	Linkages designed such that "failures in one structure or linkage are unlikely to
	result in cascading impacts across other systems" (Tyler and Moench, 2012, p. 313).
	Tab. 1 core dimensions of resilient physical systems and network

Tab. 1 core dimensions of resilient physical systems and networks

ORGANI ZATI ONAL CHARACTERI STI C	DESCRI PTI ONS
Adaptability, Flexibility	"Capacity to change as the surrounding environment changes while still maintaining
	functionality" (Walker and Salt, 2006) in (Schultz et al., 2012, p. 53).
	"The ability to change, evolve and adopt alternative strategies (either in the short or
	longer term) in response to changing conditions" (da Silva et al., 2012, p. 134).
	Adaptive capacity is represented as a function of "institutional memory, innovative
	learning, and connectedness" (Longstaff et al., 2010b, p. 7).
Connectivity, Feedbacks,	"Interpersonal and group connectedness is critical to the diffusion of institutional
Modularity	memory and innovative learning throughout the community" (Longstaff et al.,
	2010b, p. 8).
	The "ability to internalize past experiences, avoid repeated failures, and innovate to
	improve performance" (Tyler and Moench, 2012, p. 315).
Diversity	"Variety in the number of species, people, and institutions that exist in a social-
	ecological system" (Walker and Salt, 2006) in (Schultz et al., 2012, p. 53).

ORGANI ZATI ONAL CHARACTERI STI C	DESCRI PTI ONS
Learning, Memory	Individual and institutional learning "from past experiences and failures" provides the ability to "use such experience to avoid repeating past mistakes and exercise caution in future decisions" (da Silva et al., 2012, p. 135). Accumulation of "shared experience and local knowledge of a group of people" resulting in institutional memory (Longstaff et al., 2010b, p. 7) Ability to use" information and experience to create novel adaptations to environmental changes or to avoid repeating old mistakes" (Longstaff et al., 2010b, p. 7).
Performance	The "general level of capacity and quality at which an element or elements of a system performs an essential role" (HSSAI, 2009) cited in (Longstaff et al., 2010b, p. 6).
Rapidity, Responsiveness	"The ability to reorganise, to re-establish function and sense of order following a failure. Rapidity is a key part of responsiveness" but should achieve a balance so as not to compromise the ability to learn (da Silva et al., 2012, p. 135) "Capacity to organize and re-organize in an opportune fashion;" ability to establish function, structure, and basic order in a timely manner both in advance of and immediately following a disruptive event or organizational failure (Tyler and Moench, 2012, p. 315).
Redundancy	Substitutable "elements, systems, or other units" "capable of satisfying functional requirements in the event of disruption, degradation, or loss of functionality" (Bruneau et al., 2003, p. 737; Schultz et al., 2012; Walker and Salt, 2006).
Resourcefulness	 "The capacity to identify problems, establish priorities, and mobilize resources when conditions exist that threaten to disrupt some element, system, or other unit of analysis" including "the ability to apply material (i.e., money, physical, technological, and informational) and human resources to meet established priorities and achieve goals" (Bruneau et al., 2003, pp. 737–8). "The capacity to visualise and act, to identify problems, to establish priorities and mobilise resources when conditions exist that threaten to disrupt an element of the system. This capacity is related to the ability to mobilise assets (financial, physical, social, environmental, technology and information) and human resources to meet established priorities and achieve goals" (da Silva et al., 2012, p. 135). "Capacity to mobilize assets and resources for action. It also includes the ability to access financial and other resources, including those of other agents and systems through collaboration" (Tyler and Moench, 2012, p. 315).

Tab. 2 core dimensions of resilient organizational systems and networks

5.3 CHARACTERISTICS AND DIMENSIONS OF RESILIENCE

Highlights from the various physical and organizational dimensions and understandings of resilience attainment and assessment were presented and discussed during two workshops:

- A RAMSES stakeholder workshop with city representatives in Brussels 11 October 2013 organised by ICLEI-Local Governments for Sustainability
- A researchers' workshop with climate change mitigation and adaptation experts in Helsinki 23 October 2013 organised within the framework of COST (European Cooperation in Science and Technology) Action TU0902 Integrated Assessment of Cities

During these workshops three aspects were emphasised: core dimensions of resilient systems, identification of resilience characteristics for architecture and infrastructure, and approaches in which indicators can be identified and applied to recognise opportunities for intervention.

One of the activities in the workshop focused on identifying and assessing the implications and understanding of resilience characteristics. In this activity workshop participants were first asked to list core dimensions of resilience according to their own experience and knowledge, after which this input was matched with resilience characteristics derived from literature reviews. This set consisted of characteristics gleaned from the literature, separated from context and scale and presented without value in expert and stakeholder workshops. The purpose of this exercise was to tease out the current understanding of these terms - especially with respect to their relationship with resilience. The characteristics are used to inform the development of an operational understanding of resilience, while not necessarily maintaining (or narrowing debate into) existing patterns. Due to the variety of approaches of considering resilience in the literature, the list of characteristics includes both variables related to mechanisms of achieving, promoting, or enhancing resilience, as well as variables related to ex-post evaluation.

Table 3 summarises the main characteristics of resilient systems identified in literature and by RAMSES workshop participants (the latter's additional contribution *in italic*).

CHARACTERI STI C	DESCRI PTI ONS
Adaptability, flexibility	Capacity or ability to:
	change while maintaining or improving functionality
	evolve
	adopt alternative strategies <i>quickly</i>
	respond to changing conditions in time
	• design open and flexible structures (in general)
Connectivity, feedbacks,	Functional interdependence of system components and processes (effect of change
safe-failure	in one part of the system on other parts of the system).
	Capacity or ability to:
	absorb shocks
	absorb cumulative effects of slow-onset challenges
	avoid catastrophic failure if thresholds are exceeded
	fail progressively rather than suddenly
	fail without cascading impacts (domino effect)
	analyse and implement across spatial scales (city to site)
	analyse as human-technology coupled system
	• identify lock-in effects and potential conflicts with mitigation
	• identify synergies with other city policies, added value assessment
	• balance clear distribution of responsibility with concerted action
Dependence on local	Local control over services provided by local and surrounding ecosystems.
ecosystems	Maintaining health and stability of green and blue infrastructure, providing:
	flood control
	temperature regulation
	pollutant filtration
	local food production etc.
	• bioclimatic design and management (adjusted to local conditions)
Diversity	Spatial diversity - Key assets and functions physically distributed to not all be
	affected by a given event at any time
	Functional diversity - Multiple ways of meeting a given need
	• balance diversity with potential cascading effects

CHARACTERI STI C	DESCRI PTI ONS
Learning, memory, foresight	Individual and institutional. Capacity or ability to:
	learn from past experiences and failures
	 use information and experience to create novel adaptations
	avoid repeating past mistakes
	accumulate, store, and share experience
	• build on long-term cultural value and history of the city
	• integrate resilience in long-term development scenarios
Performance	How well does the system perform in its role?
	Functional capacity
	System quality
	• in an appropriate and efficient way
	• self-sustaining, reducing external dependencies
	• compared to others – "I want a bigger dike than my neighbours"
Rapidity, responsiveness	Following a disruptive event, the capacity or ability to:
	contain losses, including mortality and illness
	• reorganise
	maintain and re-establish function
	reinstate structure
	restore basic order
	avoid future disruption
Redundancy, modularity	The capacity or ability to:
	substitute systems, or elements of systems
	buffer from external shocks or demand changes
	replace components with modular parts
	• balance redundancy with potential cascading effects
Resourcefulness	The capacity, ability, resources and infrastructures to:
	identify (and anticipate) problems
	establish priorities
	mobilise resources
	• visualise, plan, collaborate and act
	• re-evaluate
	• integrate resilience in governance and working processes
	• involve and co-create with citizens (e.g., crowd-sourcing and funding)
Robustness	The capacity or ability to:
	withstand a given level of stress or demand
	without degradation or loss of function
	capacities that ensure sufficient margins
Co-benefits	Added value assessment of resilience
	No/low regret measures

Tab. 3 core dimensions of resilient systems, from RAMSES workshop participants and (Adger et al., 2005; Briguglio et al., 2008; Bruneau et al., 2003; Chang and Shinozuka, 2004; Chuvarayan et al., 2006; da Silva et al., 2012; Davis, 2005; Fiksel, 2003; Galderisi et al., 2010; Godschalk, 2003; ICSU, 2002; Longstaff et al., 2010a; Maguire and Hagan, 2007; McDaniels et al., 2008; Reghezza-Zitt et al., 2012; Schultz et al., 2012; Tierney and Bruneau, 2007; Tyler and Moench, 2012; UN-ESCAP, 2008; Van Der Veen and Logtmeijer, 2005; Wilson, 2012)

The importance of thresholds was emphasised by the workshop participants, in particular the difference between life and death - which measures are needed to prevent injury and loss of life. Linking resilience to co-benefits, no- and low-regret measures, was mentioned often and stressed as a core manner in which to operationalize visions of resilience in cities' daily routines. At the request of the participants an additional row was added to the table to indicate the importance of this dimension.

5.4 DEVELOPING RESILIENCE INDICATORS

The development of indicators for resilience in architecture and infrastructure is a difficult task, as they must address the typical challenges of assessment (e.g. feasible, cost-effective, and informative) while simultaneously addressing and capturing the very complex nature of resilience. In practice, different indicators have been proposed to assess proxy properties of resilience. Any indicator framework developed for assessment of resilience must not only address its multi-scale nature, but must acknowledge the difference between measurement of ex-post resilience to a realized event, and system characteristics perceived to contribute to resilience:

- Persistence, resistance, robustness could be assessed with outcome-based indicators which
 measure the effectiveness of action and policy
- Adaptability, responsiveness, ability to recover could be assessed with process-based indicators which monitor progress in implementation.

The theoretical underpinnings and specific definition of resilience has been approached by many different disciplines, stakeholders and schools of thought. This extreme diversity is reflected in the nature and focus of understandings of resilience. While there may be no universal, standardized definition or assessment methodology for resilience in the built environment, research in the field is accelerating, and seems to be converging around a few key themes. Three related capabilities are considered important (or necessary) for increasing resilience in systems and networks:

- 1. The provision of absorptive capacity so that the system or network can withstand disruptions;
- 2. Adaptive capacity so that service functions can be delivered via alternate paths;
- 3. Restorative capacity so that recovery from a disruptive event can be accomplished quickly and with minimum effort (Turnquist and Vugrin, 2013).

As such, resilience can be facilitated through redundant, distributed components, and design for safe failure, whereby the system is designed so that failure of a component can be absorbed by a network and does not propagate (cascading or escalating through the system). This requires localised, knowledge-based and integrated cross-scale indicators of resilience for design and management of urban architecture and infrastructure.

6 CONCLUSIONS

Resilience in architecture and infrastructure networks refers to the maintenance of function in spite of damage. Individual components themselves may be resilient, but the resilience of the system does not depend on this, only that the desired function persists or is able to resume with minimal time and resources after a disruption. A resilient system can be comprised of resilient components and subsystems, or alternately individual components can be protected, distributed, redundant, or even expected to fail. As long as these lower level components are well understood and managed spatially and functionally, the resilience at a higher scale can be maintained. The goal of the system is persistence of provision of desired functions, regardless of the specific methodology used to attain this.

In principle, incorporating resilience principles and metrics into standards and codes could provide a monitoring framework for improvement of practices, and a consistent approach across sectors and countries. Review of research literature, codes and standards, design guidelines and assessment schemes and corresponding testing of the review results in stakeholder and expert workshops however show that few operational indicators exist. Instead, best practice guidelines are increasingly perceived as efficient tools to encourage and promote resilience and deliver a level of reassurance not otherwise available through specific indicators.

A number of publications provide design recommendations for a climate change adapted built environment, including a wide range of recommendations for "resilient" architecture and infrastructure adaptation to

climate change impacts, such as adjustment in grey and green infrastructures (e.g. BRTF, 2013a, 2013b; BSA, 2013; DEFRA, 2012; KK, 2011). Grey infrastructures can be defined as "construction measures using engineering services", while green infrastructures are "vegetated areas and elements such as parks, gardens, wetlands, natural areas, green roofs and walls, trees etc. contributing to the increase of ecosystems resilience and delivery of ecosystem services" (EEA, 2012a, p. 7).

These design measures show how morphological factors and socio-economic activity can alter exposure and impact at local scale in cities, and how appropriate architecture and infrastructure design can mitigate these effects. Damage risks and costs can likely be considerably reduced when designing the built environment with inherent flexibility for adaptation to climate change, prioritising passive and local solutions, and providing redundancy of solutions (diverse supply options). In addition, low- and no-regret options could provide a range of co-benefits for climate change mitigation/adaptation as well as quality of life; for example, green areas and water bodies could provide storm water management, delay the urban heat island effect, and create local leisure facilities for the urban population. Costs could further be reduced when adaptation measures are timed according to upcoming windows of opportunity such as building retrofits, urban renewal, densification or development (EEA, 2012a).

Resilience exists as an inherent characteristic of a system, yet one that cannot be fully exposed ex-ante; Resilience is only observable after an event. It may however be possible to learn from past examples of resilience which system characteristics help it exhibit resilience in the face of adversity - developing a database of events and responses in order to derive which characteristics are most associated with realized resilience. These characteristics can be cultivated in new developments and existing communities. Indicators based on these characteristics and determining factors are useful for phenomena that have yet to be observed, or are not directly measurable, but for which a conceptual understanding is available. The problem with applying this indirect approach to resilience assessment is determining which characteristics of systems influence or determine their capacity for resilience, and clarifying and simplifying these complex concepts into indicators. Resilience may be directly measurable as successful restoration of functionality after a disruptive event, but indicator development requires working backward from ex-post assessment to ex-ante indicators of system characteristics.

ACKNOWLEDGEMENT

This paper summarizes the progress of Working Group 2 of the RAMSES project toward the development of a resilience indicator framework for architecture and infrastructure. It draws upon and includes work to be published as a deliverable of the RAMSES project:

Kallaos, J., Mainguy, G., Wyckmans, A., Houssin, L., Valentis, G., Ferrara, F.F., Hezel, B., Broschkowski, E., Westerlind-Wigström, A., Bohne, R.A. and Pacheco, F. (2014). D2.1: Synthesis review on resilient architecture and infrastructure indicators. Working Group 2, European Community Seventh Framework Programme RAMSES - Reconciling Adaptation, Mitigation and Sustainable Development for Cities.

The work referenced has received funding from the European Community's Seventh Framework Programme under Grant Agreement No. 308497 (Project RAMSES - Reconciling Adaptation, Mitigation and Sustainable Development for Cities) www.ramses-cities.eu.

We are grateful for the contributions made by other members of the research team.

REFERENCES

Adger, W. N. (2006). Vulnerability. Global Environmental Change, 16(3), 268-281.

Adger, W. N., Agrawala, S., Mirza, M. M. Q., Conde, C., O'Brien, K., Pulhin, J., ... Takahashi, K. (2007). 17. Assessment of adaptation practices, options, constraints and capacity. In M. L. Parry, O. F. Canziani, J. P. Palutikof, P. J. van der Linden, & C. E. Hanson (Eds.), Climate Change 2007: Impacts, Adaptation and Vulnerability. Contribution of Working Group II to the Fourth Assessment Report of the Intergovernmental Panel on Climate Change. (pp. 717–743). Cambridge, UK: Cambridge University Press; Published for the Intergovernmental Panel on Climate Change (IPCC).

Adger, W. N., Hughes, T. P., Folke, C., Carpenter, S. R., & Rockström, J. (2005). Social-Ecological Resilience to Coastal Disasters. Science, 309(5737), 1036–1039.

Allenby, B., Murphy, C. F., Allen, D., & Davidson, C. (2009). Sustainable engineering education in the United States. Sustainability Science, 4(1), 7–15.

AU. (2010). Critical Infrastructure Resilience Strategy. Canberra, Australia: Australian Goverment (AU).

Bakken, J. D., Eggesvik, O., & Kirkebøen, S. E. (2014, February 13). Ny lekkasje i fjernvarmenettet. Osloby. Retrieved from http://www.osloby.no/nyheter/Ny-lekkasje-i-fjernvarmenettet-7468905.html

Briguglio, L., Cordina, G., Farrugia, N., & Vella, S. (2008). Economic Vulnerability and Resilience: Concepts and Measurements (Research Paper No. 2008/55). Helsinki, Finland: The United Nations University World Institute for Development Economics Research (UNU-WIDER).

BRTF. (2013a). Building Resiliency Task Force Report - Summary (Summary Report). New York, NY: Building Resiliency Task Force (BRTF), Urban Green Council, New York Chapter of the U.S. Green Building Council (USGBC).

BRTF. (2013b). Building Resiliency Task Force Report (Full Proposals). New York, NY: Building Resiliency Task Force (BRTF), Urban Green Council, New York Chapter of the U.S. Green Building Council (USGBC).

Bruneau, M., Chang, S. E., Eguchi, R. T., Lee, G. C., O'Rourke, T. D., Reinhorn, A. M., ... von Winterfeldt, D. (2003). A Framework to Quantitatively Assess and Enhance the Seismic Resilience of Communities. *Earthquake Spectra*, 19(4), 733–752.

BSA. (2013). Building Resilience in Boston: 'Best Practices' for Climate Change Adaptation and Resilience for Existing Buildings. Boston, MA: Prepared by Linnean Solutions, The Built Environment Coalition, and The Resilient Design Institute (RDI) for Boston Society of Architects (BSA), the Boston Green Ribbon Commission, and the City of Boston.

Cabinet Office. (2010). Sector Resilience Plan for Critical Infrastructure 2010. London, UK: Civil Contingencies Secretariat, UK Cabinet Office.

Cabinet Office. (2012). A Summary of the 2012 Sector Resilience Plans. London, UK: Civil Contingencies Secretariat, UK Cabinet Office.

Chang, S. E., & Shinozuka, M. (2004). Measuring Improvements in the Disaster Resilience of Communities. *Earthquake* Spectra, 20(3), 739–755.

Chuvarayan, A., Peterson, C., & Martel, I. (2006). A Strategic Approach for Sustainability and Resilience Planning within Municipalities (Master of Strategic Leadership Towards Sustainability). Blekinge Institute of Technology, Karlskrona, Sweden.

Clarke, M., Islam, S. M. N., & Paech, S. (2006). Measuring Australia's well-being using hierarchical needs. *The Journal of Socio-Economics*, 35(6), 933–945.

Da Silva, J., Kernaghan, S., & Luque, A. (2012). A systems approach to meeting the challenges of urban climate change. International *Journal of Urban Sustainable Development*, 4(2), 125–145.

Davis, I. (2005). Observations on Building and Maintaining Resilient Buildings and Human Settlements to withstand Disaster Impact. In Proceedings International Conference, 'Built environment issues in small island states and territories'. Kingston, Jamaica.

Davis, S. J., Caldeira, K., & Matthews, H. D. (2010). Future CO2 Emissions and Climate Change from Existing Energy Infrastructure. *Science*, 329(5997), 1330-1333.

DEFRA. (2012). Adapting to Climate Change - Future Worlds Images. London, UK: UK Department for Environment, Food & Rural Affairs (DEFRA).

DOE. (2010). Hardening and Resiliency: U.S. Energy Industry Response to Recent Hurricane Seasons (Final Report). Washington, DC: U.S. Department of Energy (DOE) Office of Electricity Delivery and Energy Reliability (OE) Infrastructure Security and Energy Restoration (ISER).

EC, & EEA. (2014). Climate Adapt - Glossary. The European Climate Adaptation Platform (CLIMATE-ADAPT): a partnership between the European Commission (EC) Directorate-General (DG) for Climate Action (CLIMA), DG Joint Research Centre (JRC) and other DGs, and the European Environment Agency (EEA).

EEA. (2012). Climate change, impacts and vulnerability in Europe 2012 - An indicator-based report (EEA Report No.

12/2012). Copenhagen, DK: European Environment Agency (EEA).

ESPON Climate. (2011). ESPON Climate - Climate Change and Territorial Effects on Regions and Local Economies. Scientific Report (Final Report No. Version 31/5/2011). Luxembourg: ESPON 2013 Programme: European observation network on territorial development and cohesion.

Fiksel, J. (2003). Designing resilient, sustainable systems. Environmental Science & Technology, 37(23), 5330-5339.

Fisher, R. E., & Norman, M. (2010). Developing measurement indices to enhance protection and resilience of critical infrastructure and key resources. *Journal of Business Continuity & Emergency Planning*, 4(3), 191–206.

Folke, C. (2006). Resilience: The emergence of a perspective for social-ecological systems analyses. *Global Environmental Change*, 16(3), 253-267.

Füssel, H.-M., & Klein, R. J. T. (2006). Climate Change Vulnerability Assessments: An Evolution of Conceptual Thinking. *Climatic Change*, 75(3), 301–329.

Galderisi, A., & Ferrara, F. F. (2012). Enhancing urban resilience in face of climate change: a methodological approach. *TeMA Journal of Land Use Mobility and Environment*, 5(2), 69–88.

Galderisi, A., Ferrara, F. F., & Ceudech, A. (2010). Resilience and/or Vulnerability? Relationships and Roles in Risk Mitigation Strategies. In P. Ache & M. Ilmonen (Eds.), Space is Luxury. Selected Proceedings of the 24th AESOP Annual Conference (pp. 388–405). Espoo, FI: Aalto University School of Science and Technology Centre for Urban and Regional Studies.

GAO. (2007). Critical Infrastructure: Challenges Remain in Protecting Key Sectors (Testimony Before the Subcommittee on Homeland Security, Committee on Appropriations, House of Representatives No. GAO-07-626T). Washington, DC: United States Government Accountability Office (GAO).

GAO. (2010). Critical Infrastructure Protection: DHS Efforts to Assess and Promote Resiliency Are Evolving but Program Management Could Be Strengthened (Report to Congressional Addressees No. GAO-10-772). Washington, DC: United States Government Accountability Office (GAO).

Garbin, D. A., & Shortle, J. F. (2007). Measuring Resilience in Network-Based Infrastructures. In Critical Thinking: Moving from Infrastructure Protection to Infrastructure Resilience (pp. 73–85). Fairfax, VA: George Mason University (GMU) School of Law Critical Infrastructure Protection (CIP) Program.

Godschalk, D. (2003). Urban Hazard Mitigation: Creating Resilient Cities. *Natural Hazards Review*, 4(3), 136-143. doi:10.1061/(ASCE)1527-6988(2003)4:3(136)

Graham, A. (2011). Canada's Critical Infrastructure: When is Safe Enough Safe Enough? (No. 2). Ottawa, Ontario, Canada: The Macdonald-Laurier Insitute (MLI) for Public Policy.

Hafslund. (2014). Kundeinformasjon i tilknytning til graveskade i Akersgata torsdag 12. februar 2014. Hafslund Varme AS.

Hagerty, M. R. (1999). Testing Maslow's Hierarchy of Needs: National Quality-of-Life Across Time. Social Indicators Research, 46(3), 249–271.

Holling, C. S. (1973). Resilience and Stability of Ecological Systems. Annual Review of Ecology and Systematics, 4(1), 1-23.

HSSAI. (2009). Concept Development: An Operational Framework for Resilience (No. RP09-01.03.02.12-1). Arlington, VA: Homeland Security Studies and Analysis Institute (HSSAI) Prepared for Department of Homeland Security (DHS) Directorate of Science and Technology.

ICSU. (2002). Resilience and Sustainable Development: Building Adaptive Capacity in a World of Transformations. Scientific Background Paper commissioned by the Environmental Advisory Council of the Swedish Government in preparation for WSSD (Scientific Background Paper No. 3) (p. 37). Paris, France: International Council for Scientific Unions (ICSU).

IEA. (2012). World Energy Outlook 2012. Paris, France: Organisation for Economic Co-operation and Development/International Energy Agency (OECD/IEA).

IPCC. (2001). Climate Change 2001: Impacts, Adaptation and Vulnerability. Summary for Policymakers. In J. J. McCarthy, O. F. Canziani, N. A. Leary, D. J. Dokken, & K. S. White (Eds.), Climate Change 2001: Impacts, Adaptation and Vulnerability. Contribution of Working Group II to the Third Assessment Report of the Intergovernmental Panel on Climate Change. Cambridge, UK: Cambridge University Press; Published for the Intergovernmental Panel on Climate Change (IPCC).

IPCC. (2012). Managing the Risks of Extreme Events and Disasters to Advance Climate Change Adaptation (SREX) (A

Special Report of Working Groups I and II of the Intergovernmental Panel on Climate Change). Cambridge, UK and New York, NY, USA: Cambridge University Press; Published for the Intergovernmental Panel on Climate Change (IPCC).

IPCC. (2013). Climate Change 2013: The Physical Science Basis (Summary for Policymakers), Contribution of Working Group I to the Fifth Assessment Report of the Intergovernmental Panel on Climate Change. Cambridge, UK and New York, NY, USA: Cambridge University Press; Published for the Intergovernmental Panel on Climate Change (IPCC).

IPCC. (2014). Climate Change 2014: Impacts, Adaptation, and Vulnerability. Working Group II Contribution to the IPCC 5th Assessment Report (Summary for Policymakers). Intergovernmental Panel on Climate Change (IPCC), Cambridge, UK.

Kenrick, D. T., Griskevicius, V., Neuberg, S. L., & Schaller, M. (2010). Renovating the Pyramid of Needs Contemporary Extensions Built Upon Ancient Foundations. *Perspectives on Psychological Science*, 5(3), 292–314.

Kiel, J. M. (1999). Reshaping Maslow's hierarchy of needs to reflect today's educational and managerial philosophies. *Journal of Instructional Psychology*, 26(3), 167.

KK. (2011). Copenhagen Climate Adaptation Plan. Copenhagen, DK: Københavns Kommune (KK) Municipality of Copenhagen.

Koltko-Rivera, M. E. (2006). Rediscovering the later version of Maslow's hierarchy of needs: Self-transcendence and opportunities for theory, research, and unification. *Review of General Psychology*, 10(4), 302–317.

Longstaff, P. H., Armstrong, N. J., & Perrin, K. (2010). Building Resilient Communities: Tools for Assessment (White Paper). Syracuse, NY: Institute for National Security and Counterterrorism (INSCT).

Longstaff, P. H., Armstrong, N. J., Perrin, K., Parker, W. M., & Hidek, M. (2010). Building Resilient Communities A Preliminary Framework for Assessment. *Homeland Security Affairs*, VI(3).

Luijjf, E., Burger, H., & Klaver, M. (2003). Critical Infrastructure Protection in The Netherlands: A Quick-Scan. In EICAR Conference Best Paper Proceedings (Vol. 19). Copenhagen, DK: EICAR.

Lung, T., Lavalle, C., Hiederer, R., & Bouwer, L. M. (2011). Report on potential impacts of climatic change on regional development and infrastructure (Deliverable No. D6.3). Amsterdam, NL: 7th Framework Programme RESPONSES project. European responses to climate change: deep emissions reductions and mainstreaming of mitigation and adaptation.

Maguire, B., & Hagan, P. (2007). Disasters and communities: understanding social resilience. The Australian Journal of Emergency Management, 22(2), 16–20.

Manyena, S. B. (2006). The concept of resilience revisited. Disasters, 30(4), 434-450.

Maslow, A. H. (1943). A theory of human motivation. Psychological Review, 50(4), 370-396.

Maslow, A. H. (1958). A Dynamic Theory of Human Motivation. In C. L. Stacey & M. DeMartino (Eds.), Understanding human motivation (pp. 26-47). Cleveland, OH, US: Howard Allen Publishers.

Maslow, A. H. (1970). Motivation and Personality (2nd ed.). New York, NY: Harper.

McDaniels, T., Chang, S., Cole, D., Mikawoz, J., & Longstaff, H. (2008). Fostering resilience to extreme events within infrastructure systems: Characterizing decision contexts for mitigation and adaptation. *Global Environmental Change*, 18(2), 310–318.

Milman, A., & Short, A. (2008). Incorporating resilience into sustainability indicators: An example for the urban water sector. *Global Environmental Change*, 18(4), 758–767.

Reghezza-Zitt, M., Rufat, S., Djament-Tran, G., Le Blanc, A., & Lhomme, S. (2012). What Resilience Is Not: Uses and Abuses. Cybergeo: European Journal of Geography, Environment, Nature, Landscape(Article 621).

Rosenthal, E. (2010, April 12). Europe Finds Clean Energy in Trash, but U.S. Lags. The New York Times.

Schultz, M. T., McKay, S. K., & Hales, L. Z. (2012). The Quantification and Evolution of Resilience in Integrated Coastal Systems (No. ERDC TR-12-7). Washington, DC: U.S. Army Corps of Engineers (USACE) Engineer Research and Development Center (ERDC).

Schwilk, D. W., Ackerly, D. D., (2001). Flammability and serotiny as strategies: correlated evolution in pines. *Oikos*, 94(2), 326-336.

Sigurjonsdottir, S. (2014, February 13). Fortsatt over 500 husstander uten fjernvarme. Osloby.

Smit, B., Pilifosova, O., Burton, I., Challenger, B., Huq, S., Klein, R. J. T., & Yohe, G. W. (2001). 18. Adaptation to climate change in the context of sustainable development and equity. In J. J. McCarthy, O. F. Canziani, N. A. Leary, D. J. Dokken, & K. S. White (Eds.), Climate Change 2001: Impacts, Adaptation and Vulnerability. Contribution of W orking Group II to the Third Assessment Report of the Intergovernmental Panel on Climate Change. Cambridge, UK: Cambridge University Press; Published for the Intergovernmental Panel on Climate Change (IPCC).

Solberg, S. M. (2014, February 14). Hele Oslo sentrum uten fjernvarme NA24.

Tagliabue, J. (2013, April 29). Oslo Copes With Shortage of Garbage It Turns Into Energy. The New York Times.

Theoharidou, M., Kotzanikolaou, P., & Gritzalis, D. (2009). Risk-Based Criticality Analysis. In C. Palmer & S. Shenoi (Eds.), Critical Infrastructure Protection III (pp. 35–49). Springer Berlin Heidelberg.

Tierney, K., & Bruneau, M. (2007). Conceptualizing and Measuring Resilience: A Key to Disaster Loss Reduction. TR News, 250(May/June), 14-17.

Turner II, B. L. (2010). Vulnerability and resilience: Coalescing or paralleling approaches for sustainability science? *Global Environmental Change*, 20(4), 570–576.

Turnquist, M., & Vugrin, E. (2013). Design for resilience in infrastructure distribution networks. *Environment Systems & Decisions*, 33(1), 104–120.

Tyler, S., & Moench, M. (2012). A framework for urban climate resilience. Climate and Development, 4(4), 311-326.

UNEP. (2009). Buildings and Climate Change: Summary for Decision-Makers. Paris, France: United Nations Environment Programme (UNEP) Sustainable Buildings and Construction Initiative (SBCI).

UN-ESCAP. (2008). Sustainability, resilience and resource efficiency: Considerations for developing an analytical framework and questions for further development (Unedited Discussion Paper). United Nations Economic and Social Commission for Asia and the Pacific (UN-ESCAP) Environment and Development Division (EDD

UN-ESCAP. (2013). Building Resilience to Natural Disasters and Major Economic Crises (No. ST/ESCAP/2655). Bangkok, Thailand: United Nations Economic and Social Commission for Asia and the Pacific (UN-ESCAP

UNISDR. (2012). How To Make Cities More Resilient - A Handbook For Local Government Leaders. Geneva, Switzerland: United Nations Office for Disaster Risk Reduction (UNISDR).

Van Der Veen, A., & Logtmeijer, C. (2005). Economic Hotspots: Visualizing Vulnerability to Flooding. Natural Hazards, 36(1-2), 65-80.

Vugrin, E. D., Warren, D. E., Ehlen, M. A., & Camphouse, R. C. (2010). A Framework for Assessing the Resilience of Infrastructure and Economic Systems. In K. Gopalakrishnan & S. Peeta (Eds.), Sustainable and Resilient Critical Infrastructure Systems (pp. 77–116). Springer Berlin Heidelberg.

Wahba, M. A., & Bridwell, L. G. (1976). Maslow reconsidered: A review of research on the need hierarchy theory. *Organizational Behavior and Human Performance*, 15(2), 212–240.

Walker, B., Holling, C. S., Carpenter, S. R., & Kinzig, A. (2004). Resilience, adaptability and transformability in social-ecological systems. *Ecology and Society*, 9(2), 5.

Walker, B., & Meyers, J. A. (2004). Thresholds in ecological and social-ecological systems: a developing database. *Ecology and Society*, 9(2).

Walker, B., & Salt, D. (2006). Resilience thinking: sustaining ecosystems and people in a changing world. Washington, DC: Island Press.

WCED. (1987). Report of the World Commission on Environment and Development: 'Our Common Future'. Oxford, UK: United Nations World Commission on Environment and Development.

Wicker, F. W., Brown, G., Wiehe, J. A., Hagen, A. S., & Reed, J. L. (1993). On Reconsidering Maslow: An Examination of the Deprivation/Domination Proposition. *Journal of Research in Personality*, 27(2), 118–133.

Wilson, A. (2012). Resilient Design: Smarter Building for a Turbulent Future. Environmental Building News, 21(3), 1–15.

Wolf, S., Hinkel, J., Hallier, M., Bisaro, A., Lincke, D., Ionescu, C., & Klein, R. J. T. (2013). Clarifying vulnerability definitions and assessments using formalisation. *International Journal of Climate Change Strategies and Management*, 5(1), 54–70.

IMAGE SOURCES

Title image: Mining scars; Montaña La Sahorra, Tenerife, Spain. Photo: J. Kallaos

AUTHOR'S PROFILE

James Kallaos

He received consecutive Master's degrees in environmental science and management at (University of California, Santa Barbara) and sustainable design (Harvard University Graduate School of Design) before beginning a PhD in Civil Engineering at NTNU. While finishing the PhD, he works as a researcher in the Department of Architectural Design, History and Technology at NTNU.

Gaëll Mainguy

He is a graduate of the Ecole Normale Supérieure in Paris and a Doctor in Molecular neurobiology (Pierre and Marie Curie University). He has worked for the CNRS (Paris), the Center for Biomedical Genetics (Utrecht) and the INSERM (Paris). In 2006, Gaëll Mainguy joined the Veolia Environment Institute to develop its scientific editorial policy. In 2008 he launched S.A.P.I.EN.S, a new, Open Access, international, multidisciplinary peer-reviewed journal focused on integrating scientific knowledge for sustainability. He is currently the managing director of S.A.P.I.EN.S.

Annemie Wyckmans

She is a Professor, the Vice Dean of Research and Smart Cities coordinator at NTNU. She has 15 years of experience in energy- and environment-friendly architecture and coordinates several EU project work packages in this field (e.g. in FP7 RAMSES, FP7 ZenN, COST TU0902). She has also been involved in a corresponding Norwegian project since 2006.